

Toronto High School Uniform Shop

Shop for uniforms in the Toronto High School uniform shop located on campus at 15 Field Avenue, Toronto.

Term Time Trading Hours

 Monday
 1:00pm - 4:00pm

 Wednesday
 8:00am - 11:00am

 Friday
 12:00pm - 3:00pm

Extended Back to School Trading Hours

Wednesday 23 November 8:00am - 11:00am Wednesday 23 November 3:00pm - 6:00pm Tuesday 29 November 8:00am - 3:00pm Monday 16 January 1:00pm - 4:00pm Wednesday 18 January 8:00am - 3:00pm Friday 20 January 12:00pm - 5:00pm Monday 23 January 1:00pm - 4:00pm 8:00am - 1:00pm Wednesday 25 January Friday 27 January 9:00am - 3:00pm Monday 30 January 9:00am - 3:00pm

Need Assistance?

If you need assistance with your uniform purchase or to make an exchange, please contact the uniform shop via email. service@theschoollocker.com.au

Shop Online Anytime

Toronto High School uniforms are available from the School Locker website. Your order will be home delivered for your convenience.

Scan the SHOP ONLINE QR Code to view the Toronto High School uniform online at **theschoollocker.com.au/schools/toronto-high-school.**

Size Guarantee

A uniform size guide has been included on the website to help you with your size selection.

We understand that children are constantly growing. If any of the uniform items you purchase do not fit properly, we will gladly exchange them for identical items in the correct size.

Exchanges can be made up to 60 days after purchase. Terms and conditions apply and can be found online at theschoollocker.com.au/guarantees

Student Advantage Membership

Be sure to set up your free Student Advantage Membership. Login each time you shop online to access special pricing and ensure your school earns revenue from all your purchases.

When you're ready to set up your online account and Student Advantage Membership go to **theschoollocker.com.au/customer/account**





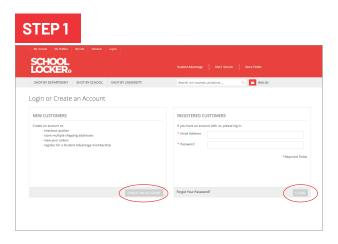




GET THE STUDENT ADVANTAGE

Follow these simple steps to access the School Locker's Student Advantage Program. To learn more scan the QR code below and watch our explainer video.

THESCHOOLLOCKER.COM.AU/CUSTOMER/ACCOUNT

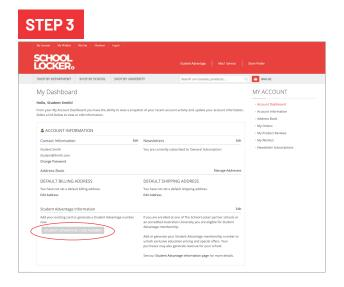


Are you a new customer?

Click CREATE AN ACCOUNT and go to Step 2.

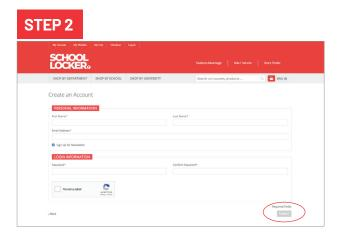
Do you have an account but need to set up your Student Advantage Membership?

Login to your account using the REGISTERED CUSTOMERS form. Refer to Step 3 instructions.

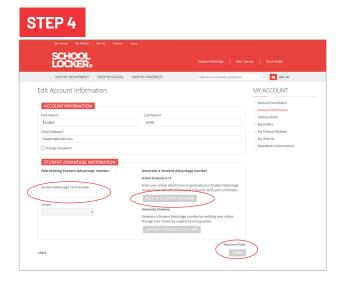


Click on the STUDENT ADVANTAGE CARD NUMBER button. You will be re-directed to the EDIT ACCOUNT INFORMATION page.





Complete the CREATE AN ACCOUNT form. You will be re-directed to the MY DASHBOARD page.



If you DON'T have a Student Advantage Number, click on the FOR K-12 STUDENTS CLICK HERE button. A pop-up window will appear. Complete your details including parent/guardian name, email address, student name, school and year level. Click SUBMIT. This will immediately assign your Student Advantage number to your account. Click SAVE and you will see Student Advantage pricing each time you login.

